

# TYPE A(P) 1-BEDROOM

49 sqm / 527 sqft

## BLOCK 4 #01-14\*

BLOCK 16 #01-57 #01-59\*

#01-15\* BLOCK 16 #01-58\*

MIRRORED

BLOCK 4

#01-13\*

## ΤΥΡΕ Α 1-BEDROOM

49 sqm / 527 sqft

### MIRRORED

BLOCK 4 BLOCK 4 #02-13\* TO #20-13\* #02-14\* TO #16-14\* #21-13 TO #23-13 #17-14 TO #19-14 #20-14\* #02-15\* TO #12-15\* #13-15 TO #15-15 #21-14 TO #23-14 #16-15\* #17-15 TO #23-15

BLOCK 10 #02-38\* #03-38 TO #21-38

BLOCK 12 #02-44\* #03-44 TO #22-44

#15-59 TO #21-59

BLOCK 16	BLOCK 16
#02-57* TO #18-57*	#02-58* TO #14-58*
#19-57 TO #21-57	#15-58 TO #17-58
#02-59* TO #10-59*	#18-58*
#11-59 TO #13-59	#19-58 TO #21-58
#14-59*	

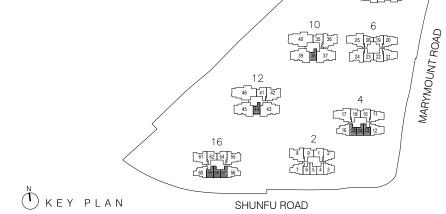
LEGEND

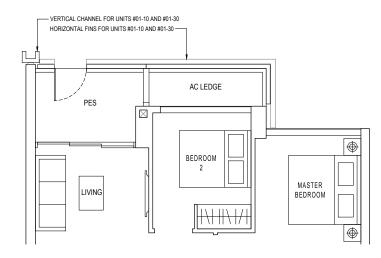
## WD WASHER CUM DRYER DISHWASHER

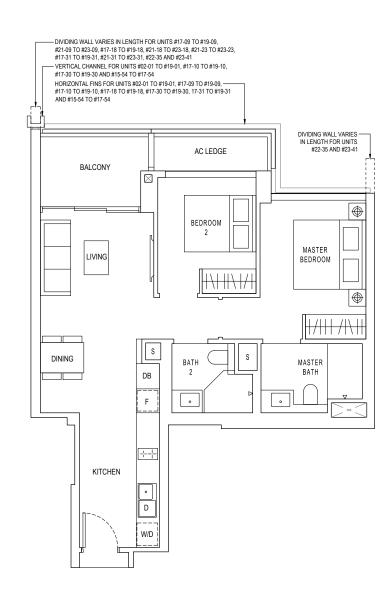
F INTEGRATED FRIDGE

## NOTE

\*FOR INFORMATION OF VARYING LENGTH OF DIVIDING WALL BETWEEN ADJACENT UNITS AND FACADE FEATURES VISIBLE TO UNITS WHERE APPLICABLE BUT NOT DEPICTED IN THE FLOOR PLAN, PLEASE REFER TO THE RESPECTIVE BLOCK PLAN(S).







# TYPE B2(P) 2-BEDROOM DELUXE

71 sqm / 764 sqft

	MIRRORED
BLOCK 2	BLOCK 2
#01-09*	#01-01*
BLOCK 4	BLOCK 4
#01-18*	#01-10
BLOCK 6	BLOCK 6
#01-22*	#01-23*
BLOCK 8	BLOCK 8
#01-30	#01-31*
BLOCK 16	BLOCK 16
#01-62*	#01-54*

## TYPE B2 2-BEDROOM DELUXE

71 sqm / 764 sqft

## MIRRORED BLOCK 2

BLOCK 4

BLOCK 6

#02-01 TO #19-01

#20-01\* TO #23-01\*

#02-10\* TO #16-10\*

#17-10 TO #19-10

#20-10\* TO #23-10\*

#02-23\* TO #20-23\* #21-23 TO #23-23

BLOCK 2 #02-09\* TO #16-09\* #17-09 TO #19-09 #20-09\* #21-09 TO #23-09

BLOCK 4 #02-18\* TO #16-18\* #17-18 TO #19-18 #20-18\* #21-18 TO #23-18

BLOCK 6 #02-22\* TO #23-22\*

BLOCK 8 #02-30\* TO #16-30\* #17-30 TO #19-30 #20-30\* TO #23-30\* BLOCK 8 #02-31\* TO #16-31\* #17-31 TO #19-31 #20-31\*

BLOCK 10 #02-35\* TO #21-35\* #22-35

#21-31 TO #23-31

BLOCK 12 #02-41\* TO #22-41\* #23-41

BLOCK 16 B #02-62\* TO #18-62\* # #19-62 TO #21-62 #

BLOCK 16 #02-54\* TO #14-54\* #15-54 TO #17-54 #18-54\* TO #21-54\*



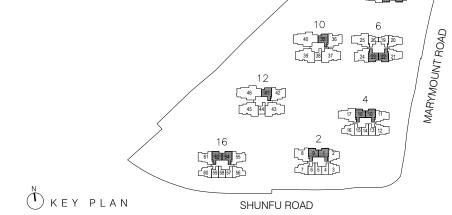
LEGEND

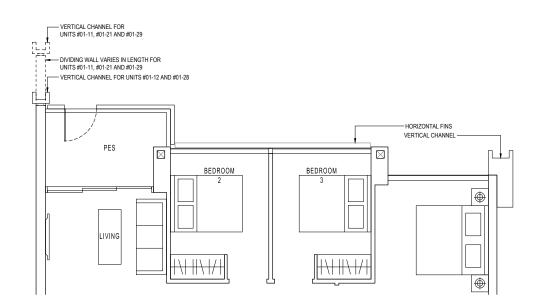
# WASHER CUM DRYER DISHWASHER

### NOTE

\*FOR INFORMATION OF VARYING LENGTH OF DIVIDING WALL BETWEEN ADJACENT UNITS AND FACADE FEATURES VISIBLE TO UNITS WHERE APPLICABLE BUT NOT DEPICTED IN THE FLOOR PLAN, PLEASE REFER TO THE RESPECTIVE BLOCK PLAN(S).

INTEGRATED FRIDGE

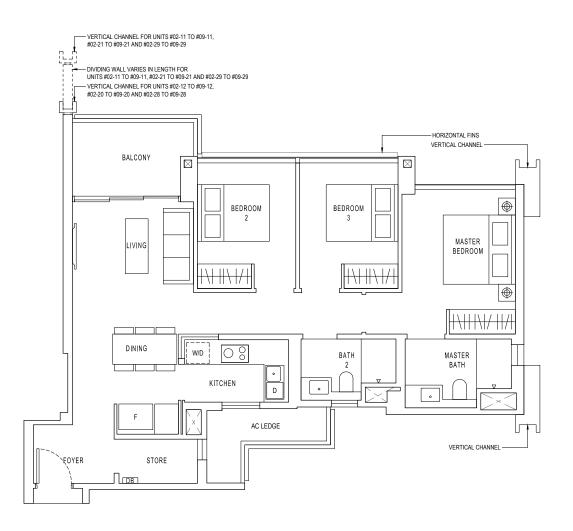




# TYPE C2a(P) 3-BEDROOM DELUXE

94 sqm / 1012 sqft

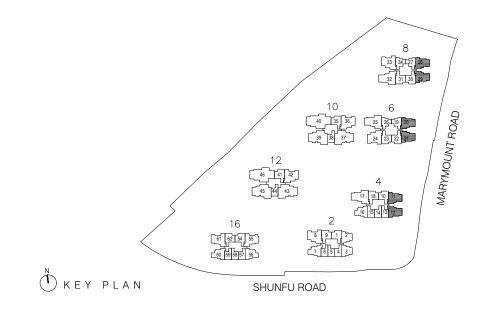
	MIRRORED
BLOCK 4	BLOCK 4
#01-11	#01-12
	BLOCK 6 #01-21
BLOCK 8	BLOCK 8
#01-28	#01-29



## TYPE C2a **3-BEDROOM DELUXE**

94 sqm / 1012 sqft

	MIRRORED
BLOCK 4	BLOCK 4
#02-11 TO #09-11	#02-12 TO #09-12
BLOCK 6	BLOCK 6
#02-20 TO #09-20	#02-21 TO #09-21
BLOCK 8	BLOCK 8
#02-28 TO #09-28	#02-29 TO #09-29

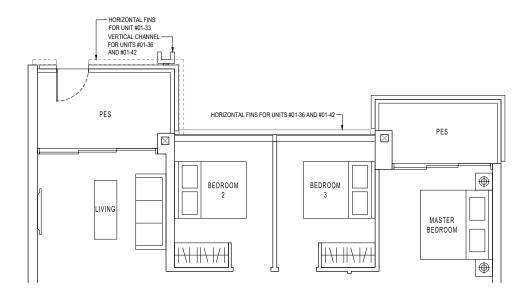


LEGEND

#### WD WASHER CUM DRYER FRIDGE DISHWASHER F

## NOTE

\*FOR INFORMATION OF VARYING LENGTH OF DIVIDING WALL BETWEEN ADJACENT UNITS AND FACADE FEATURES VISIBLE TO UNITS WHERE APPLICABLE BUT NOT DEPICTED IN THE FLOOR PLAN, PLEASE REFER TO THE RESPECTIVE BLOCK PLAN(S).



# TYPE D1(P) 4-BEDROOM

117 sqm / 1259 sqft

	MIRRORED
BLOCK 6	BLOCK 2
#01-24	#01-08
BLOCK 10	BLOCK 8
#01-36	#01-33
BLOCK 12 #01-42	

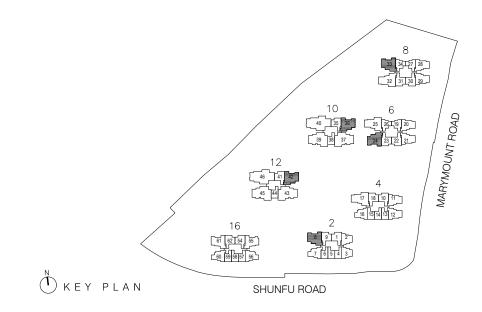
## TYPE D1 4-BEDROOM

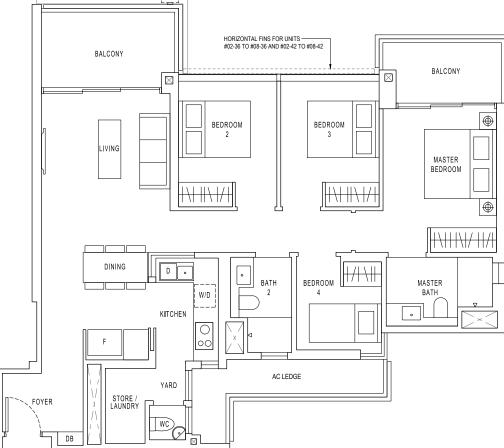
117 sqm / 1259 sqft

#20-42\* TO #22-42\*

#23-42

	MIRRORED
BLOCK 6 #02-24 TO #15-24 #16-24* #17-24 TO #23-24	BLOCK 2 #02-08 TO #15-08 #16-08* #17-08 TO #23-08
BLOCK 10 #02-36 TO #08-36 #09-36* TO #10-36* #11-36 TO #18-36 #19-36* TO #21-36* #22-36	BLOCK 8 #02-33 TO #12-33 #13-33* TO #16-33* #17-33 TO #23-33
BLOCK 12 #02-42 TO #08-42 #09-42* TO #10-42* #11-42 TO #19-42	





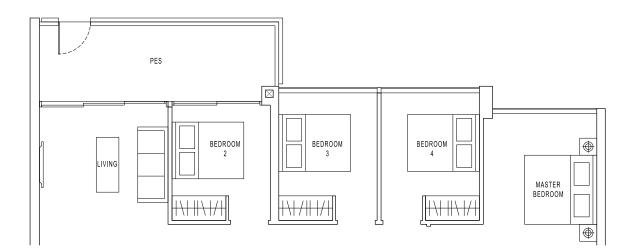
- HORIZONTAL FINS FOR UNITS #13-08 TO #15-08, #13-24 TO #15-24, #02-33 TO #12-33, #11-36 TO #18-36 AND #11-42 TO #19-42

LEGEND

#### W/D WASHER CUM DRYER FRIDGE DISHWASHER F

## NOTE

\*FOR INFORMATION OF VARYING LENGTH OF DIVIDING WALL BETWEEN ADJACENT UNITS AND FACADE FEATURES VISIBLE TO UNITS WHERE APPLICABLE BUT NOT DEPICTED IN THE FLOOR PLAN, PLEASE REFER TO THE RESPECTIVE BLOCK PLAN(S).





132 sqm / 1421 sqft

BLOCK 8 #01-32

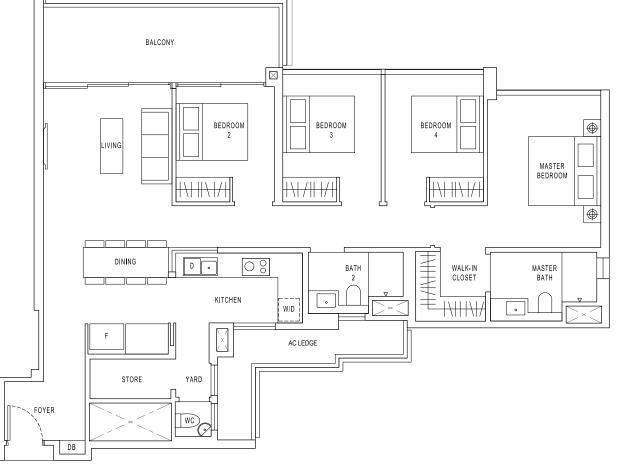
# TYPE D2 4-BEDROOM DELUXE

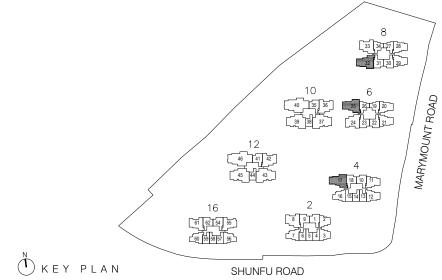
132 sqm / 1421 sqft

MIRRORED
----------

BLOCK 8	BLOCK 4
#02-32 TO #15-32	#02-17 TO #15-17
#16-32*	#16-17*
#17-32 TO #23-32	#17-17 TO #23-17

BLOCK 6 #02-25 TO #15-25 #16-25\* #17-25 TO #23-25





LEGEND

#### WD WASHER CUM DRYER FRIDGE DISHWASHER F

- HORIZONTAL FINS FOR UNITS #13-17 TO #15-17, #13-25 TO #15-25 AND #13-32 TO #15-32

## NOTE

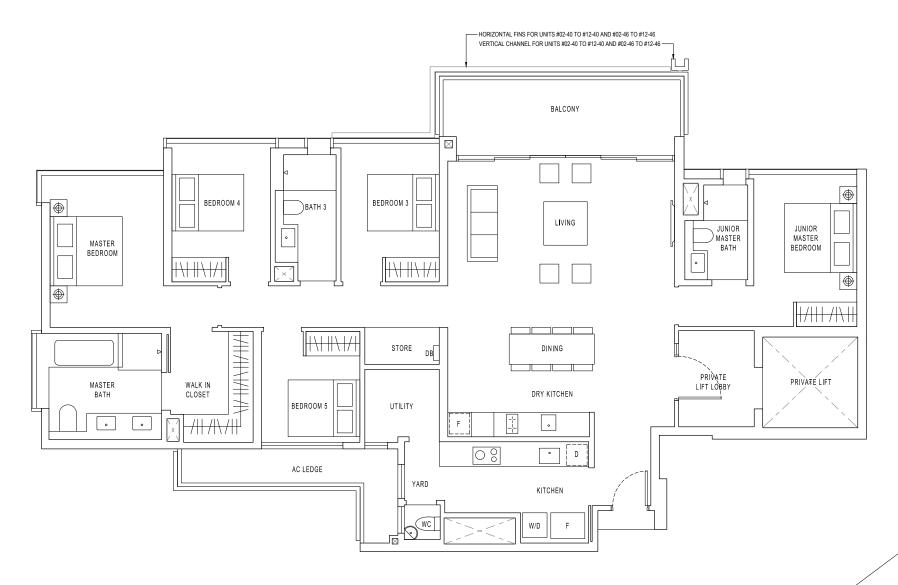
\*FOR INFORMATION OF VARYING LENGTH OF DIVIDING WALL BETWEEN ADJACENT UNITS AND FACADE FEATURES VISIBLE TO UNITS WHERE APPLICABLE BUT NOT DEPICTED IN THE FLOOR PLAN, PLEASE REFER TO THE RESPECTIVE BLOCK PLAN(S).

## TYPE EP 5-BEDROOM SUITE

195 sqm / 2099 sqft

BLOCK 10 #02-40 TO #12-40 #16-40\* #17-40 TO #22-40

BLOCK 12 #02-46 TO #12-46 #16-46\* #17-46 TO #23-46



WD WASHER AND DRYER

LEGEND

# INTEGRATED FRIDGE F FRIDGE D DISHWASHER

### NOTE

\*FOR INFORMATION OF VARYING LENGTH OF DIVIDING WALL BETWEEN ADJACENT UNITS AND FACADE FEATURES VISIBLE TO UNITS WHERE APPLICABLE BUT NOT DEPICTED IN THE FLOOR PLAN, PLEASE REFER TO THE RESPECTIVE BLOCK PLAN(S).

